

ANNUAL MEETING, 2018

RESEARCH: Degrees of Poverty, Race & Infant Outcomes

Catherine L. Kothari PhD Associate Professor, WMed

The Rate Trend Continues Kalamazoo County IMR, 2010-2017 estimate (163)



Causal Differences Now Dividing Along Income Lines Kalamazoo County IMR, 2010-2017 estimate (163)



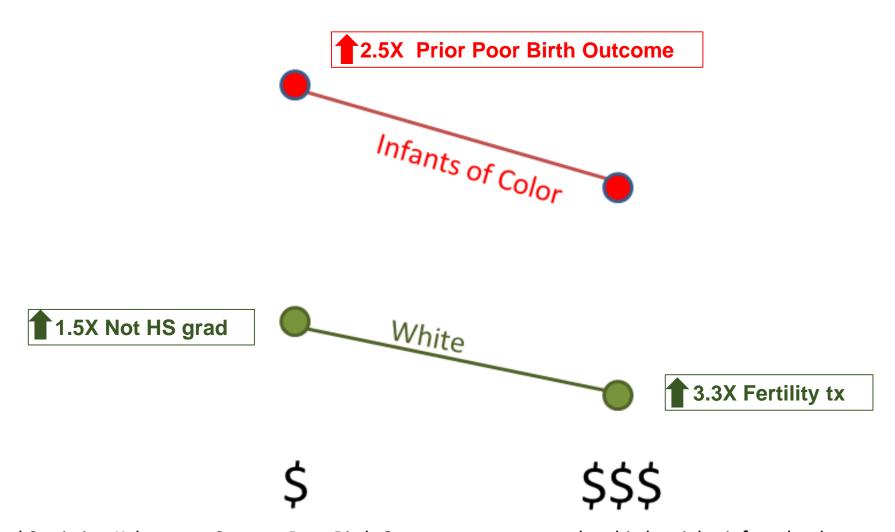
What Else Matters?

Chances of a Poor Birth Outcome - Everyone 2008-2014 Birth Records (21,858)*

12.5X Chronic Disease (Bl. Pressure)

2.0X Inadequate Prenatal Care

Chances of a Poor Birth Outcome - Varies 2008-2014 Birth Records (21,858)*



^{*}Vital Statistics, Kalamazoo County. Poor Birth Outcome= premature, low birthweight, infant death

Infants Going Home to Families Living.... Mom's Health Experiences Study (273)*

With Enough 42%

On-the-edge 50%

Poor 8%

Infants Going Home to Families Living.... Mom's Health Experiences Study (273)*

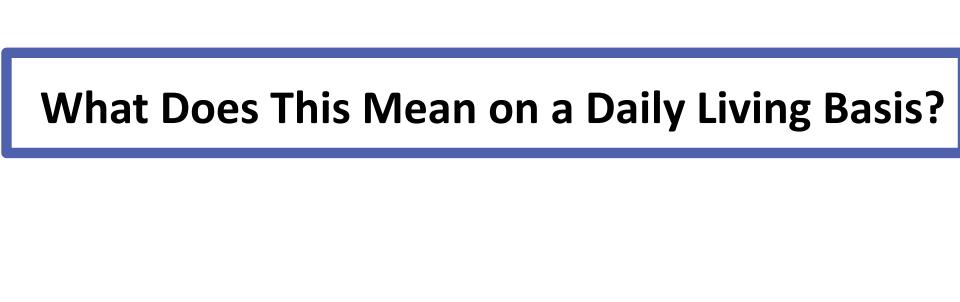
With Enough 42% On-the-edge 50% Poor 8% Of Color

Depends upon race....

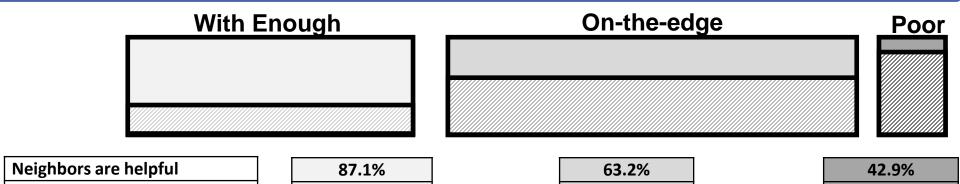
Mom's Health Experiences Study (273)*

	With Enough	On-the-edge	<u>Poor</u>
Of Color	15.5%	54.4%	

90.5%



Social Support Mom's Health Experiences Study (273)*



Social Support

Mom's Health Experiences Study (273)*

With	Enough	On-the-ed	dge Poor
Neighbors are helpful	87.1%	63.2%	42.9%
Partner helps with baby	89.6%	73.3%	47.6%
Partner supports Mom	86.2%	69.6%	38.1%
Abused by partner	0	8.9%	15.0%

Value Within Community Mom's Health Experiences Study (273)*

With Enough	On-the-edge	<u>Poor</u>

Neighbors are helpful
Partner helps with baby
Partner supports Mom
Abused by partner
Experience regular discrim

87.1%
89.6%
86.2%
0
19.8%

_	
	63.2%
	73.3%
	69.6%
	8.9%
	43.4%
- 1	

42.9%	
47.6%	
38.1%	
15.0%	
52.4%	

And So.....

Mom's Health Experiences Study (273)*

With Enough	On-the-edge	<u>Poor</u>

Neighbors are helpful
Partner helps with baby
Partner supports Mom
Abused by partner
Experience regular discrim
Depressed during pregnancy

87.1%
89.6%
86.2%
0
19.8%
1.7%

63.2%	
73.3%	
69.6%	
8.9%	
43.4%	
10.4%	

42.9%	
47.6%	
38.1%	
15.0%	
52.4%	
20.0%	
	i

And So.....

Mom's Health Experiences Study (273)*

With Enough	On-the-edge	<u>Poor</u>

Neighbors are helpful
Partner helps with baby
Partner supports Mom
Abused by partner
Experience regular discrim
Depressed during pregnancy
Smoked tobacco in last year
Marijuana in last year
Abused prescription drugs

87.1%
89.6%
86.2%
0
19.8%
1.7%
3.4%
1.8%
0

63.2%
73.3%
69.6%
8.9%
43.4%
10.4%
29.0%
14.2%
3.7%

42.9%
47.6%
38.1%
15.0%
52.4%
20.0%
45.0%
35.0%
5.0%

Safe Sleep Practices

Mom's Health Experiences Study (273)*

With Enough	On-the-edge	<u>Poor</u>

Neighbors are helpful	
Partner helps with baby	
Partner supports Mom	
Abused by partner	
Experience regular discrim	
Depressed during pregnancy	
Smoked tobacco in last year	
Marijuana in last year	
Abused prescription drugs	
Infant co-sleeping (2 mos)	

87.1%	
89.6%	
86.2%	
0	
19.8%	
1.7%	
3.4%	
1.8%	
0	
13.0%	

63.2%
73.3%
69.6%
8.9%
43.4%
10.4%
29.0%
14.2%
3.7%
14.1%

42.9%
47.6%
38.1%
15.0%
52.4%
20.0%
45.0%
35.0%
5.0%
25.0%

Access to Medical Care Mom's Health Experiences Study (273)*

With Enough	On-the-edge	<u>Poor</u>

63.2%
73.3%
69.6%
8.9%
43.4%
10.4%
29.0%
14.2%
3.7%
14.1%
33.1%
70.4%

42.9%
47.6%
38.1%
15.0%
52.4%
20.0%
45.0%
35.0%
5.0%
25.0%
15.0%
65.0%

...And Babies' Start in Life Mom's Health Experiences Study (273)*

On-the-edge With Fnough Poor

with Enough		On-the-et	uge	<u> </u>
Neighbors are helpful	87.1%	63.2%	1	42.9%
Partner helps with baby	89.6%	73.3%	Ī	47.6%
Partner supports Mom	86.2%	69.6%	Ī	38.1%
Abused by partner	0	8.9%		15.0%
Experience regular discrim	19.8%	43.4%	_	52.4%
Depressed during pregnancy	1.7%	10.4%		20.0%
Smoked tobacco in last year	3.4%	29.0%		45.0%
Marijuana in last year	1.8%	14.2%	1	35.0%
Abused prescription drugs	0	3.7%		5.0%
Infant co-sleeping (2 mos)	13.0%	14.1%		25.0%
Herre muiment agree de et eu	66.40/	22.40/	-	45.00/

ighbors are helpful	87.1%	63.2%	42.9%
rtner helps with baby	89.6%	73.3%	47.6%
rtner supports Mom	86.2%	69.6%	38.1%
used by partner	0	8.9%	15.0%
perience regular discrim	19.8%	43.4%	52.4%
pressed during pregnancy	1.7%	10.4%	20.0%
oked tobacco in last year	3.4%	29.0%	45.0%
arijuana in last year	1.8%	14.2%	35.0%
used prescription drugs	0	3.7%	5.0%
ant co-sleeping (2 mos)	13.0%	14.1%	25.0%
ve primary care doctor	66.4%	33.1%	15.0%

70.4%

16.2%

5.9%

65.0%

28.6%

23.8%

•			
Partner helps with baby	89.6%	73.3%	47.6%
Partner supports Mom	86.2%	69.6%	38.1%
Abused by partner	0	8.9%	15.0%
Experience regular discrim	19.8%	43.4%	52.4%
Depressed during pregnancy	1.7%	10.4%	20.0%
Smoked tobacco in last year	3.4%	29.0%	45.0%
Marijuana in last year	1.8%	14.2%	35.0%
Abused prescription drugs	0	3.7%	5.0%
Infant co-sleeping (2 mos)	13.0%	14.1%	25.0%
Have primary care doctor	66.4%	33.1%	15.0%

86.2%

12.9%

4.3%

Have had postpartum visit

Premature baby

Low birthweight baby

Infants Going Home to Families Living....

Mom's Health Experiences Study (273)*

Mom's Health Experiences Study (2/3)*				
With Enough		On-the-edge	Poor	
Neighbors are helpful	87.1%	63.2%	42.9%	
Partner helps with baby	89.6%	73.3%	47.6%	
Partner supports Mom	86.2%	69.6%	38.1%	
Abused by partner	0	8.9%	15.0%	
Experience regular discrim	19.8%	43.4%	52.4%	
Depressed during pregnancy	1.7%	10.4%	20.0%	
Smoked tobacco in last year	3.4%	29.0%	45.0%	
Marijuana in last year	1.8%	14.2%	35.0%	
Abused prescription drugs	0	3.7%	5.0%	
Infant co-sleeping (2 mos)	13.0%	14.1%	25.0%	
Have primary care doctor	66.4%	33.1%	15.0%	
	••••	33.2,3		

70.4%

16.2%

5.9%

65.0%

28.6%

23.8%

86.2%

12.9%

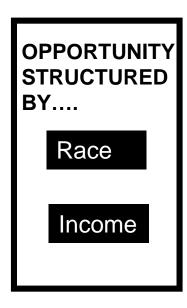
4.3%

Have had postpartum visit

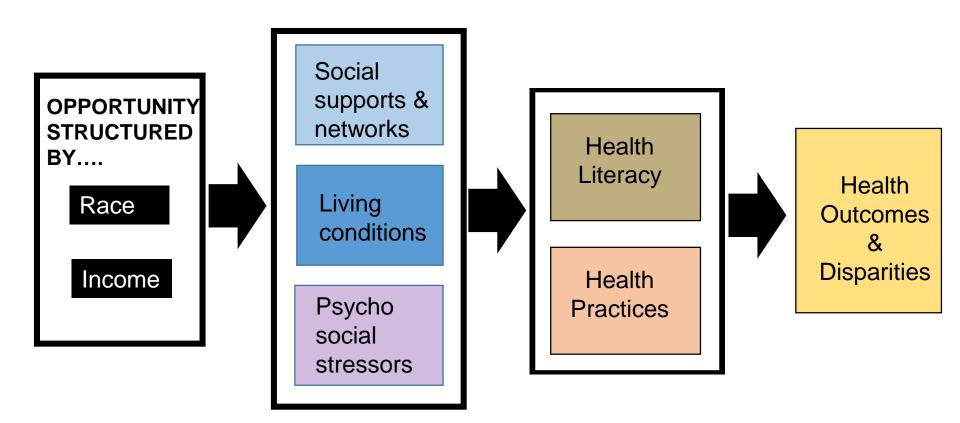
Premature baby

Low birthweight baby

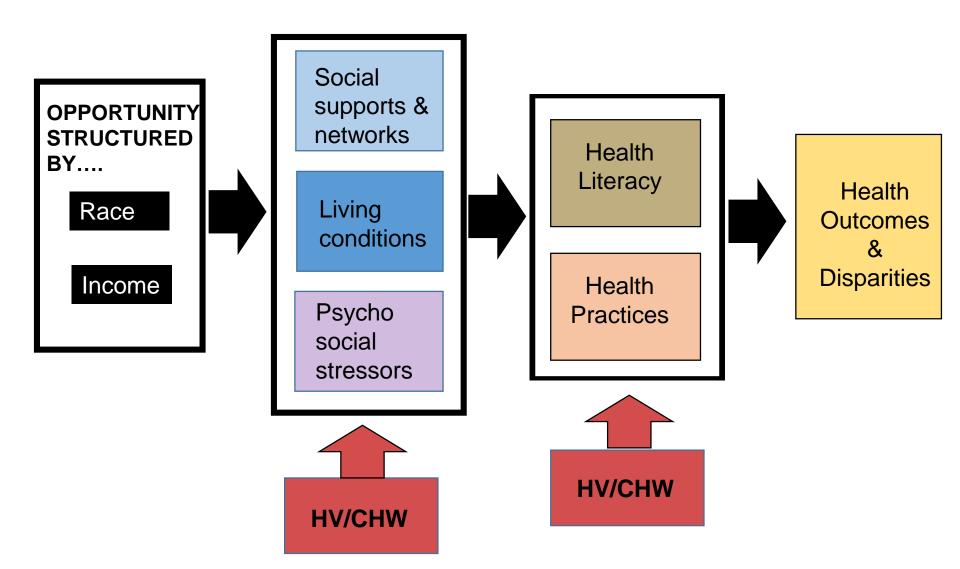
Different Opportunities



Different Opportunities



Level the Playing Field



Working Together



- Over 4,300 referrals logged into the registry
- Sixty weekly frontline meetings
- 38 cases brought for brainstorming
- 200+ cases handed off or shared

And Reaching....



3,725 women

PREGNANT POPULATION:

7,095 women

INCOMING REFERRALS* (1,916 Women)



51.4% of Cradle-eligible women

^{*} Prenatal referrals in during 29-month period: January 1, 2016 through April 15, 2018

^{**} Enrolled up through June 15, 2018

^{***} Retained through eligibility period as of September, 2017

And Reaching....



3,725 women

PREGNANT POPULATION:

7,095 women

INCOMING REFERRALS* (1,916 Women)



TRIPLED the # of women with PPBO receiving services:

9.9% in 2016 to 29.8% in 2018

Why Does This Matter?

These Programs Help, Especially Families of Color

